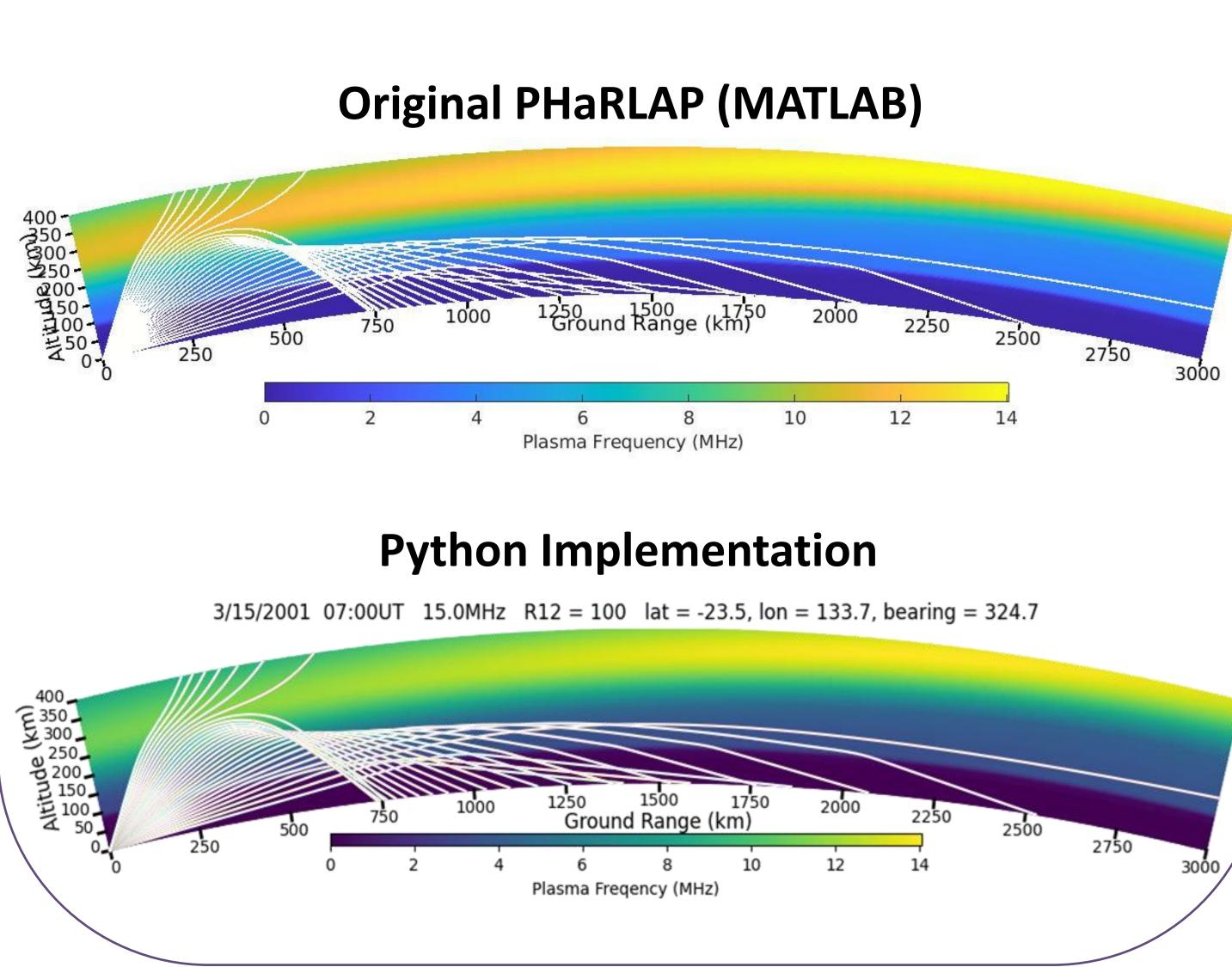
Abstract

Provision of High-Frequency Raytracing Laboratory for Propagation (PHaRLAP) is an ionospheric ray tracing library developed by the Australian Department of Defence (DOD). PHaRLAP is freely available as a MATLAB toolbox downloadable from an Australian DOD website. PHaRLAP is capable of numerically ray tracing radio propagation paths using 2D and 3D algorithms through model ionospheres, most typically the International Reference Ionosphere (IRI). To make PHaRLAP available to a wider user community we are porting the PHaRLAP MATLAB toolbox to the open-source Python 3 language while retaining the original core PHaRLAP computational engine. In this presentation, we describe the architecture of the new Python 3 PHaRLAP interface and demonstrate examples of 2D ray traces using the new interface.

Introduction

- In order to bring PHaRLAP to a wider audience of both researchers and hobbyist, we are developing a Python implementation that will utilize the PHaRLAP engine to raytrace.
- The main issue in developing a new implementation is ensuring that the data values present in the arrays are within a margin of acceptable error. This becomes difficult due to the differences in programming language floating point representation.



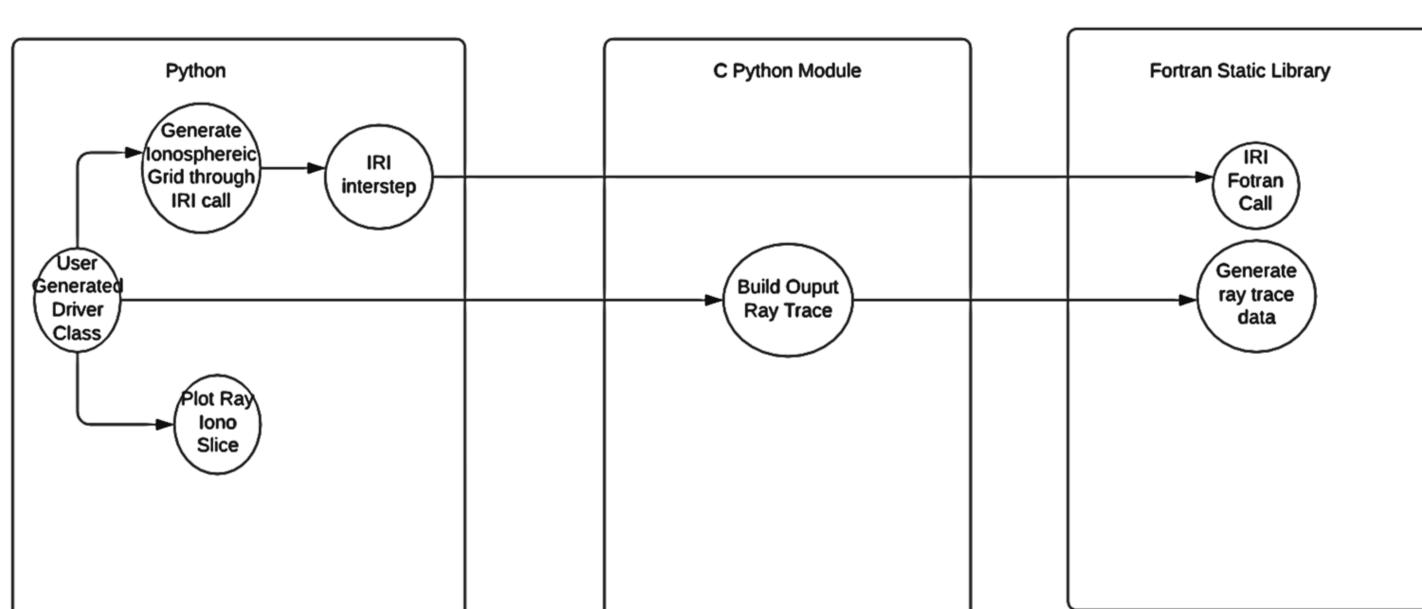
alexander.calderon@scranton.edu

Raytracing in Python Utilizing the PHaRLAP Engine

Alexander Calderon¹, Nathaniel A. Frissell¹, William Liles², and Joshua Vega² ¹The University of Scranton, ²HamSCI Community

Methodology

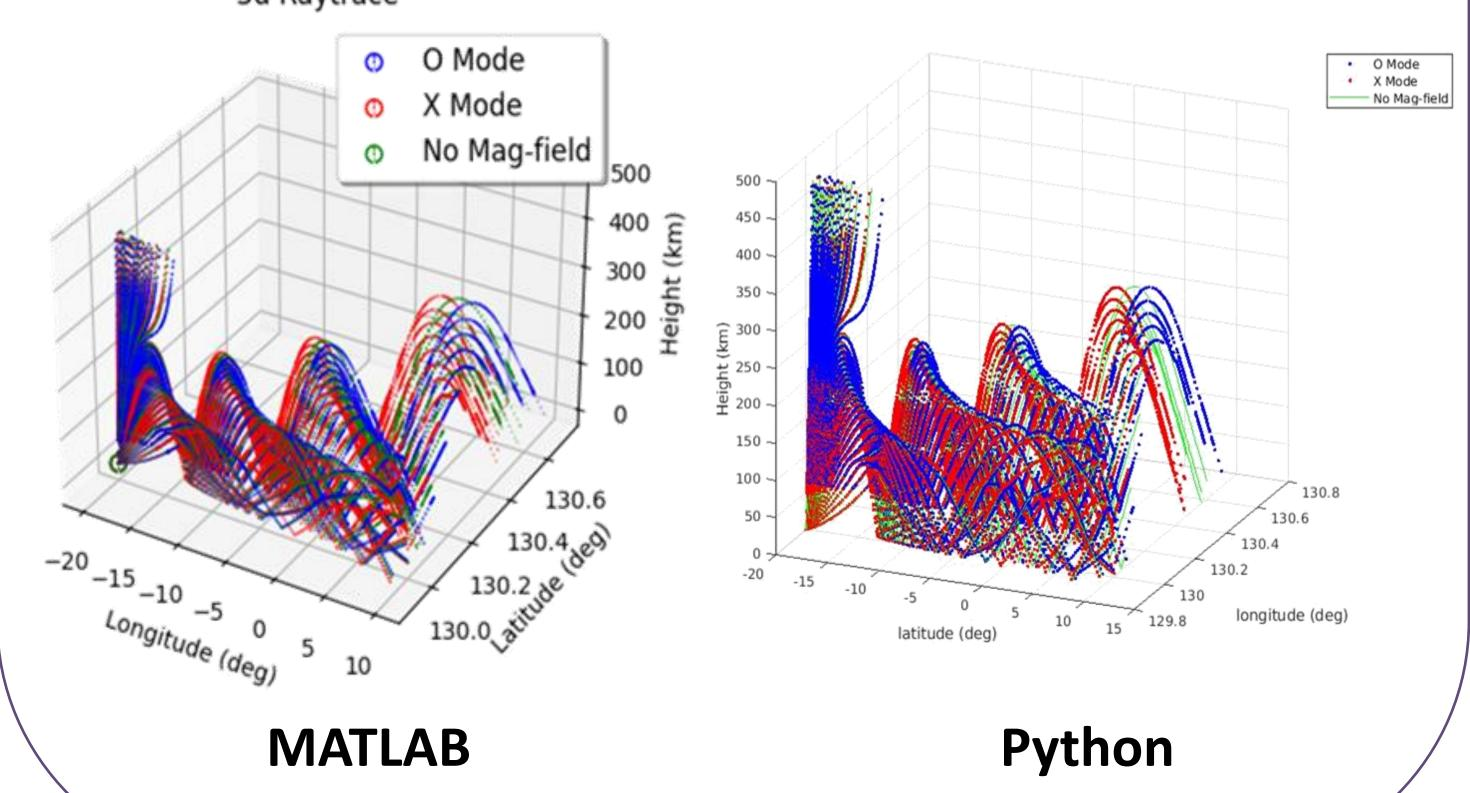
- How does PHaRLAP interact with the project PHaRLAP Engine made up of blackboxed Fortran static
 - library objects (.so files)
 - .so files contain the differential equation math needed to generate the raytraces
 - .so file function calls are made in the C-Python modules after data validation
- Project Structure
 - User viewable Python code
 - C Source file Python Modules
 - Fortran .so files



3D Raytracing

Below are side by side raytrace examples from the MATLAB implementation and the python implementation to demonstrate their similarity 3d Raytrace

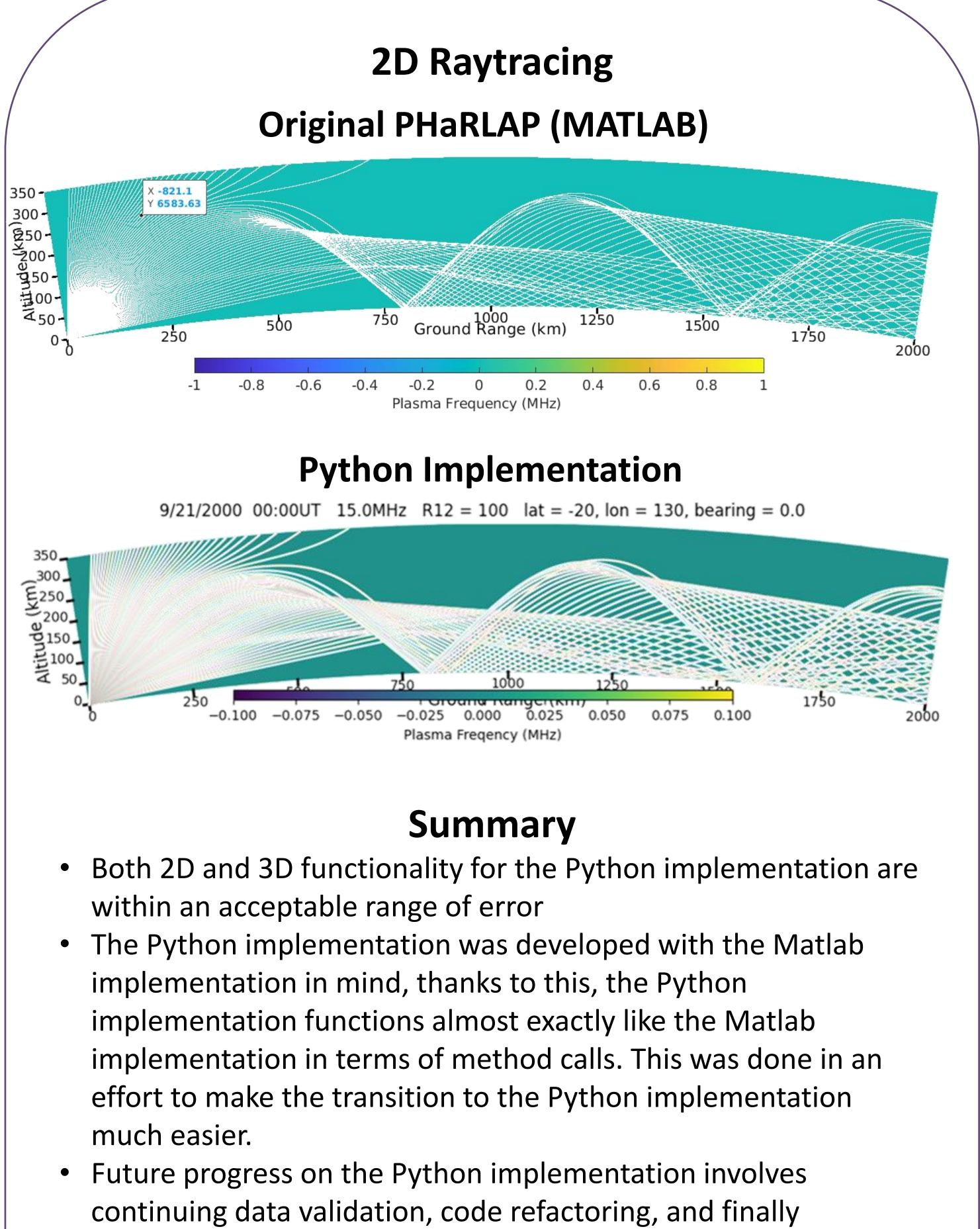
THE UNIVERSITY OI



Hamöcï

(N-ASA)

Partner



Acknowledgments

implementation.

This project was supported by NSF Grant AGS-AGS-2045755. We are especially grateful for the cooperation of Dr. Manel Cervera and the Australian Defence Science and Technology Group for providing the permission and support for this project. The results published in this paper were obtained using the HF propagation toolbox, PHaRLAP, created by Dr Manuel Cervera, Defence Science and Technology Group, Australia (manuel.cervera@dsto.defence.gov.au). This toolbox is available for download from https://www.dst.defence.gov.au/opportunity/pharlap-provision-high- <u>frequency-raytracing-laboratory-propagation-studies</u>. We acknowledge the use of the International Reference Ionosphere (IRI, <u>http://irimodel.org</u>), and open-source software including python, numpy, matplotlib, and others.

HamSCI Workshop 2022